

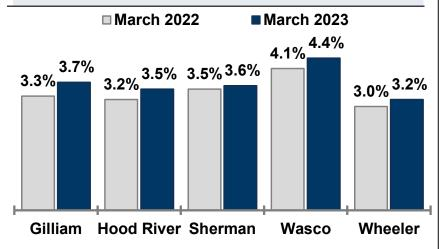
# Columbia Gorge Economic Indicators



(April 2023 Edition)

### March 2023 Data

# **Local Area Unemployment Rates** (Seasonally adjusted)



#### **Graph of the Month** (Columbia Gorge)

#### The 5 Highest & Lowest Paid Occupation Groups

Source: Oregon Employment Department, 2022 Oregon Wage Information

## The 5 Highest Paid Occupation Groups in the Columbia Gorge by Median Wage (2022)

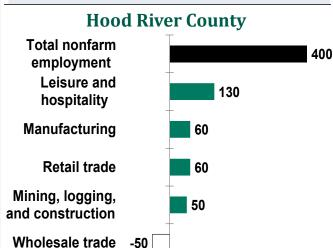
Occupation Title	Median Hourly Wage
Healthcare Practitioners and Technical Occupations	\$48.11
Management Occupations	\$38.14
Architecture and Engineering Occupations	\$36.02
Computer and Mathematical Occupations	\$34.57
Business and Financial Operations Occupations	\$30.07

# The 5 Lowest Paid Occupation Groups in the Columbia Gorge by Median Wage (2022)

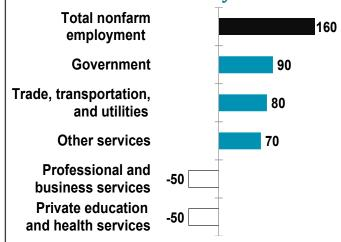
	Median
Occupation Title	<b>Hourly Wage</b>
Building and Grounds Cleaning and Maintenance Occupation	\$15.23
Sales and Related Occupations	\$14.85
Food Preparation and Serving Related Occupations	\$14.54
Personal Care and Service Occupations	\$14.53
Farming, Fishing, and Forestry Occupations	\$14.52

In 2022, the Columbia Gorge median wage for all occupations was \$18.86 an hour. Healthcare practitioners and technical occupations paid the highest median hourly wage (\$48.11), followed by management occupations (\$38.14), and architecture and engineering occupations (\$36.02). Farming, fishing, and forestry occupations, on the other hand, paid the lowest median hourly wage (\$14.52) of any occupation group. This was followed by personal care and service occupations (\$14.53), and food preparation and serving related occupations (\$14.54).

# **Select Industry Gains and Losses** (Over-the-year net employment change)



### **Wasco County**



### **Notable Over-the-Year Changes**

#### Gilliam

Total nonfarm employment (+165)

Private education and health services (+10) Government (-5)

#### Sherman

Total nonfarm employment (+65)

Trade, transportation and utilities (+30) Leisure and hospitality (+10)

#### Wheeler

**Total nonfarm employment (+15)** Leisure and hospitality (+10)

Want to join the distribution list? Contact:
Nicole Ramos at Nicole.S.Ramos@employ.oregon.gov