## South Central Economic Indicators:

**Klamath County** 

March 2023 Data

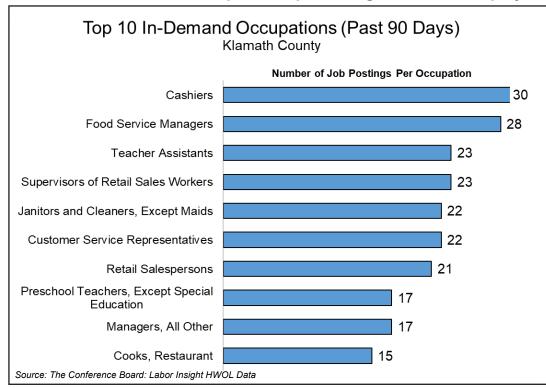


Quality Information, Informed Choices

# Labor Market Information

www.QualityInfo.org

### Special Topic: Hiring... Who Are Employers Hiring?



16%

250

130

To better understand the workers that are in demand, we can turn to Help Wanted OnLine ads (HWOL). HWOL measures real-time labor demand captured through online job postings.

Pictured to the left are the occupations with the most hiring demand in the last 90 days for Klamath County (January 29th—April 28th). The number next to each bar represents how many job postings there were for that occupation.

During the three month period there were 836 non-duplicated jobs posted online. The top occupation was a cashier with 30 postings.

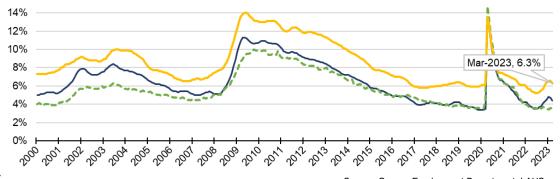
Klamath County

## **Unemployment Rate at 6.3%**

- Unemployment rate March 2022 was 5.6%
- Unemployment rate fell overthe-month, down from 6.5% in February 2023.

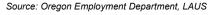
Total nonfarm employment

Private education and health



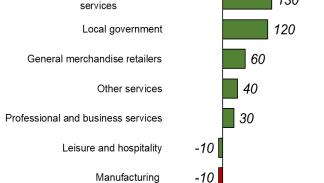
----US

Oregon



# Industry Employment Change: March 2022 to March 2023 Klamath County adds 250 jobs over the year

<u>Detailed March Employment Press Release</u>



-20

-30

# Carlos Diaz—Southern Oregon Workforce Analyst

Carlos.D.Diaz@employ.oregon.gov (541) 414 - 5325

<u>QualityInfo.org</u>: Your source for the latest economic data, highlights, and analysis.

Discover everything related to South Central Oregon and Klamath County's labor market: <u>South Central Oregon</u>

Source: Oregon Employment Department, CES

Mining and logging

Food and beverage retailers

Construction

# South Central Economic Indicators:

**Lake County** March 2023 Data

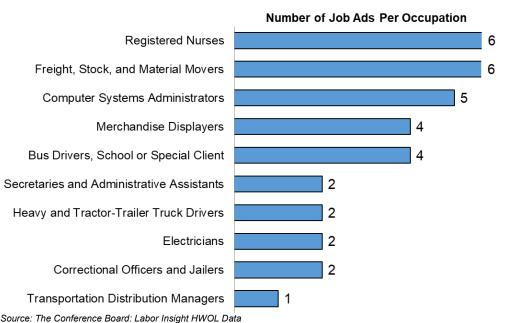
State of Oregon Employment Department

#### Quality Information, Informed Choices Labor Market Information

www.QualityInfo.org

Special Topic: Hiring... Who Are Employers Hiring?





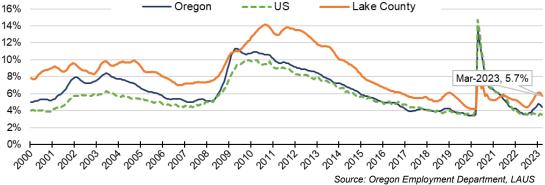
To better understand the workers that are in demand, we can turn to Help Wanted OnLine ads (HWOL). HWOL measures real-time labor demand captured through online job postings.

Pictured to the left are the occupations with the most hiring demand in the last 90 days for Lake County (January 29th—April 28th). The number next to each bar represents how many jobs were posted for that occupation.

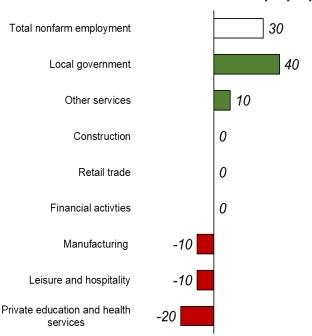
During the three month period there were 61 non-duplicated jobs posted online. The number one occupation was a registered nurse which appeared in six postings.

#### **Unemployment Rate at 5.7%**

- Unemployment rate was 4.9% in March 2022
- Unemployment rate fell overthe-month, down from 6.1% in February 2023.



--US



### **Industry Employment Change: March 2022 to March 2023** Lake County adds 30 jobs over the year

**Detailed March Employment Press Release** 

# Carlos Diaz—Southern Oregon Workforce Analyst

Carlos.D.Diaz@employ.oregon.gov (541)414 - 5325

QualityInfo.org: Your source for the latest economic data, highlights, and analysis.

Discover everything related to South Central Oregon and Lake County's labor market: South Central Oregon

Source: Oregon Employment Department, CES